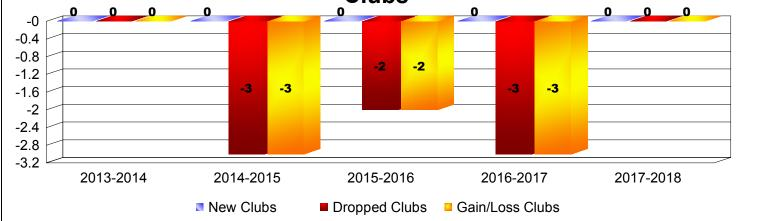
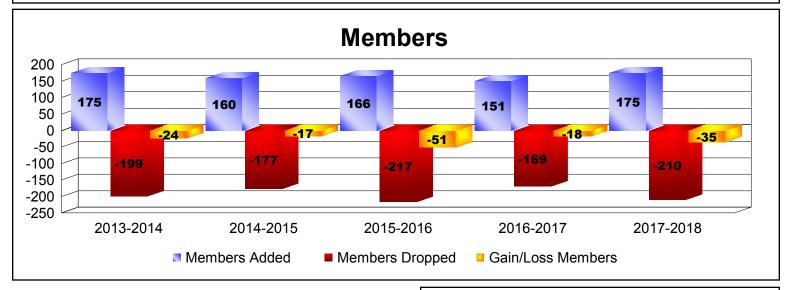
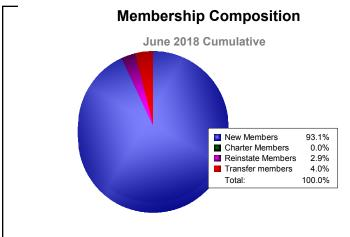
District 26 M2

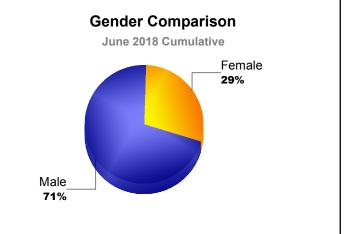
As of June 2018 Cumulative

Year	New Clubs	Dropped Clubs	Gain/ Loss Clubs	New Members	Charter Members	Reinstate Members	Transfer Members	Total Member Added	Total Members Dropped	Gain/ Loss Members
2013-2014	0	0	0	165	0	4	6	175	-199	-24
2014-2015	0	-3	-3	121	2	8	29	160	-177	-17
2015-2016	0	-2	-2	152	0	3	11	166	-217	-51
2016-2017	0	-3	-3	135	0	6	10	151	-169	-18
2017-2018	0	0	0	163	0	5	7	175	-210	-35
Average	0	-2	-2	147	0	5	13	165	-194	-29









MBR0065